

Application News

Gas Chromatography

Packed Column Analysis of Ethanol in Liquor Using Nexis™ GC-2030 (FID)

No. **G320**

The Nexis GC-2030 gas chromatograph has recently begun to support packed columns. The detectors compatible with packed columns are a flame ionization detector (FID) and a thermal conductivity detector (TCD).

In this article, the amount of ethanol in liquor was analyzed using the Nexis GC-2030 (FID) with a glass-packed column in accordance with the analytical method prescribed by the Japanese National Tax Agency.

C. Kanamori, K. Kawamoto

■ Packed Column Support System

The glass column that can be installed into the Nexis GC-2030, a system compatible with packed columns, is the same as that used for the GC-17 or GC-2010, and it can be shared between these instruments.

Using the FID-2030Packed kit (P/N: S221-85191-41), the FID-2030 can be easily modified to become a packed FID by:

- Replacing the standard nozzle for the FID with one for a packed FID;
- Removing the FID's capillary column adaptor.

Fig. 1 shows the appearance of the instrument and an example of glass column installation.



Fig. 1 Appearance of Nexis™ GC-2030 and Example of Glass Column Installation

■ Extendable to Dual Line

A packed column analysis of samples with a column temperature program may cause greater baseline drift due to the elution of the liquid phase from the column, which can affect identification or quantitative processing.

The FID-2030 (compatible with packed columns) can be extended to a dual line system comprising a reference line, which has a sample vaporization chamber, column and detector, for elimination of baseline drift, as well as the sample line for analyzing samples.

Example of Analysis Analysis of Ethanol in Liquor

According to the analytical method prescribed by the Japanese National Tax Agency, ethanol, as the standard sample, was diluted with water and prepared at concentrations of 5%, 10%, 15% and 20% (v/v). To 0.1 mL of each ethanol standard solution, 0.9 mL of the internal standard solution (acetone) was added to make samples that were analyzed to create the calibration curve. Actual samples of beer and Japanese sake available on the market were prepared. In the same manner as above, 0.9 mL of the internal standard solution was added to 0.1 mL of each liquor sample. These samples were analyzed, and the ethanol was quantified using the calibration curve created.

Analysis Conditions

Table 1 lists the configuration of the instrument used for analysis and the analysis conditions.

Table 1 Instrument Configuration and Analysis Conditions

	,
Model	: Nexis GC-2030 /AOC-20i +SINJ-2030+FID-2030Packed Kit
Injection Mode	: Direct
Injection Volume	: 1.0 μL
Injection Temp.	: 200 °C
Carrier Gas	: N ₂
Carrier Gas Control Column	: Constant flow rate (35 mL/min) : PEG 1000 10% CW 60/80 AW-DMCS (2 m × 3 mm l.D.)
Column Temp.	: 100 °C
Detector	: Flame ionization detector (FID)
Detector Temp.	: 200 °C
Detector Gas	: H_2 32.0 mL/min, Air 200 mL/min (no makeup gas required)

Chromatogram and Calibration Curve for Standard Samples

The chromatogram of the standard samples are shown in Fig. 2, and the calibration curve is shown in Fig. 3.

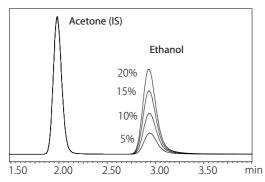


Fig. 2 Chromatogram of Standard Samples

Chromatogram of Actual Samples and Quantitative Results for Ethanol

The quantitative results for beer and Japanese sake are shown in Table 2.

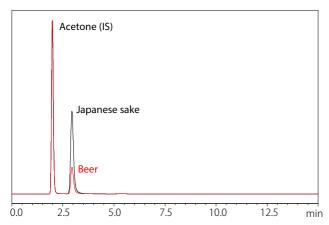


Fig. 4 Chromatogram of Actual Samples

Conclusion

With a glass packed column connected to the FID modified for packed columns in the Nexis GC-2030, ethanol in liquor was analyzed using a single line FID. The average concentrations of ethanol in liquor obtained using the same samples with the GC-2014 gas chromatograph are as follows: 5.31 (%RSD: 0.413) in beer and 15.56 (%RSD: 0.138) in Japanese sake. As these results are the same as those obtained using packed columns in conjunction with the GC-2014, they confirmed that packed analysis with GC-2030 could obtain favorable results.

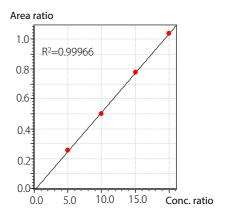


Fig. 3 Calibration Curve for Ethanol

Table 2 Quantitative Results for Beer and Japanese Sake

	Beer	Japanese sake
Concentration value of analysis (%) n = 1	5.287	15.514
n = 2	5.286	15.517
n = 3	5.288	15.516
n = 4	5.285	15.524
n = 5	5.287	15.523
n = 6	5.29	15.525
n = 7	5.288	15.519
n = 8	5.288	15.532
n = 9	5.289	15.532
n = 10	5.294	15.533
Average	5.288	15.524
%RSD	0.047	0.045

Optional Information on Nexis GC-2030

The Nexis GC-2030 system makes a wide variety of useful options available.



<Oven light>

The light illuminating the entire oven makes column replacement easy. The moderate brightness illuminates the column connection areas while minimizing strain on the operator.

Nexis is a trademark of Shimadzu Corporation in Japan and/or other countries.

First Edition: Jun. 2020



Shimadzu Corporation

www.shimadzu.com/an/

For Research Use Only. Not for use in diagnostic procedure

This publication may contain references to products that are not available in your country. Please contact us to check the availability of these products in your country.

The content of this publication shall not be reproduced, altered or sold for any commercial purpose without the written approval of Shimadzu. Shimadzu disclaims any proprietary interest in trademarks and trade names used in this publication other than its own.

See http://www.shimadzu.com/about/trademarks/index.html for details.

The information contained herein is provided to you "as is" without warranty of any kind including without limitation warranties as to its accuracy or completeness. Shimadzu does not assume any responsibility or liability for any damage, whether direct or indirect, relating to the use of this publication. This publication is based upon the information available to Shimadzu on or before the date of publication, and subject to change without notice.