

Application News

No. **C220**

Liquid Chromatography Mass Spectrometry

New Strategy for Glyphosate, Glufosinate, and AMPA quantification in food: In-vial addition of pairing agent



Introduction

Glyphosate and Glufosinate are phytosanitary products that are commonly used as weed killers, particularly in cereals and vegetable crops. Glyphosate works by blocking the chain of synthesis of amino acid precursors which are essential for the functioning of the plant, especially for photosynthesis.

In 2015, the World Health Organization published a report concluding that Glyphosate should now be classified as a probable human carcinogen along with its major metabolite, Aminomethylphosphonic acid (AMPA). *1

The analysis of Glyphosate, Glufosinate, and AMPA is difficult and expensive. Indeed, their hydrophilic and ionic characteristics prevent their analysis in a multiresidue method for monitoring the environment and food.

Currently, different analytical techniques are used. Some analysis used derivatization with active reagents such as FMOC, however, this derivatization step complicates their quantification. For this reason, many other solutions, such as Anion exchange, Hydrophilic Interaction Liquid Chromatography (HILIC), porous graphite carbon, and mixedmode columns were used to determine the underivatized Glyphosate and other polar pesticides with LC-MS/MS in food matrixes. However, each of these methods had limited success. *2

This study presents a new analytical approach allowing for the quantification and separation on the reverse phase thanks to the in-vial addition of a pairing agent.

Classical ion-pairing technics are known to have certain drawbacks such as reducing sensitivity due to ionization competition, contamination of LC-MS/MS system, and necessity to increase system cleaning. These drawbacks are mainly due to the high quantity of pairing agents used in the mobile phase.

This new strategy uses an ion-pairing reagent—but only by in-vial addition. In this way, the quantity used is extremely low, only 125 nmol by injection. Therefore, in these conditions, the advantages of ion pairing are preserved without the disadvantages.

D. Toinon

- *1 http://www.fao.org/fileadmin/templates/agphome/documents /Pests Pesticides/Specs/Glyphosate 2016 02 10.pdf
- *2 https://www.eurl-pesticides.eu/userfiles/file/EurlSRM/meth_Qu PPe_PO_V11(1).pdf

Method

This application describes the analysis of Glyphosate, Glufosinate, and AMPA in food with in-vial addition of a pairing agent. This method allows us to achieve good retention, separation, and sensibility with reverse phase conditions, without the ion-pairing disadvantages.

These applications have the objective to allow their quantification with a low limit below 50 μ g/kg for fruits, and below 100 μ g/kg for other matrices.

Liquid chromatography Nexera™ X2 and mass spectrometry LCMS™-8060 are used. A Multiple Reaction Monitoring (MRM) in negative mode is performed with the transisitions 167.9>62.9, 167.9>78.9 and for Glyphosate, 110.0>62.9, 110.0>78.8 for AMPA and 179.9>63.0, 179.9>85.0 for Glufosinate.

Table 1 Analytical conditions

Chromatography liquid

Column : Shim-pack Scepter™ Phenyl-120 (100 mm × 2.1 mm l.D.. 3 um)

Mobile phase A : Water
Mobile phase B : Acetonitrile
Flow rate : 0.4 mL/min
Column temp. : 50 °C

Injection volume : 5 μL Gradient (min) : 0 %B (0.0-0.2 min)- 100 %B (3.1-4.0 min)-

0 %B (4.1-7.0 min)

Mass spectrometry

System : LCMS-8060 Interface : Electrospray (ESI)

Neb gas : 3 L/min Drying gas : 5 L/min Heating gas : 15 L/min Desolvation line 300°C Heat block 500 °C Interface : 350 °C CID : 325 kPa Interface Voltage : -5 kV

Calibration curve preparation

The calibration curves were prepared with a commercially standard mixture solution of Glyphosate, Glufosinate, and AMPA and Diamylammonium acetate (DAAA) solution.

A 20 μ g/mL mixture standard solution was purchased from FUJIFILM Wako Pure Chemical (Osaka, Japan) and a commercially standard solution of DAAA at 0.5 mol/L in water was purchased from TCI (Tokyo, Japan). The DAAA solution was diluted by 10 in acetonitrile to obtain a final concentration of 50 mmol/L.

Three intermediate solutions (SI) of pesticides at 1000, 100, and 10 ng/mL were prepared in water. Then, the SI were diluted in methanol to obtain 8 solutions at 0.4, 1, 2, 10, 20, 100 and 200 ng/mL. Finally, these solutions were diluted by 2 in 50 mmo/L DAAA solution.

Samples preparation

Four kinds of food were analyzed—rice, flour, barley, and mandarins. These samples were prepared following the sample preparation described below. The main steps are described in Fig. 1, with liquid extraction and dilution in the pairing agent. The rice, flour, and barley were doped at $100\,\mu\text{g/kg}$ and the mandarins at $50\,\mu\text{g/kg}$. Each sample was extracted spiked 3 times and nonspiked once.



Fig. 1 Sample preparation

Results and discussion

Calibration data

The analysis of these pesticides, following the addition of a pairing agent in-vial, allow us to obtain a good separation on phenyl column with reverse phase LC condition, as seen in Fig. 2. The calibration solutions analysis allows us to obtain good linearity, as seen in Fig. 3. The regression factor is greater than 0.99, and the accuracies obtained are between 85 % and 115 %.

Limits of quantification

The limits of quantification (LOQ), in solvent, are estimated at 0.1, 0.15 and 0.2 ng/mL, respectively for Glufosinate, AMPA and Glyphosate (Fig. 3).

The matrices analysis at 100 and 50 µg/kg allow us to obtain peaks with a good intensity (Fig. 4). Thus, the LOQs could be less than 100 µg/kg for flour, rice, and barley, and less than 50 µg/kg for the mandarins.

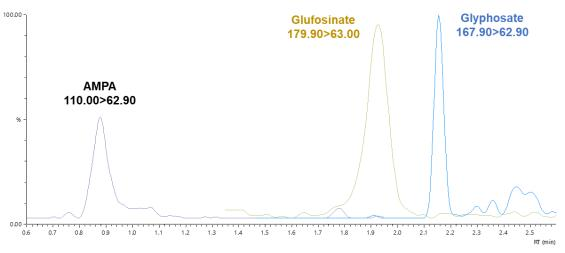


Fig. 2 MRM chromatograms of 0.4 ng/mL in solvent of Glyphosate, AMPA, Glufosinate

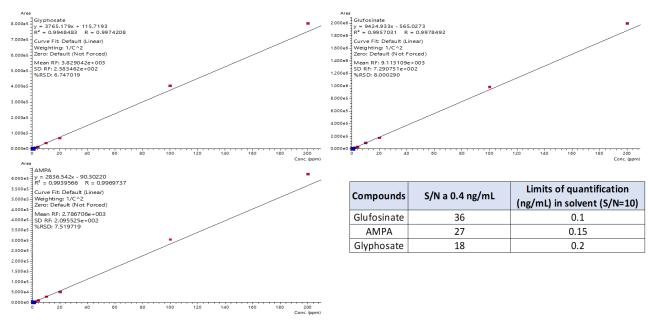


Fig. 3 Calibration curves and limits of quantification

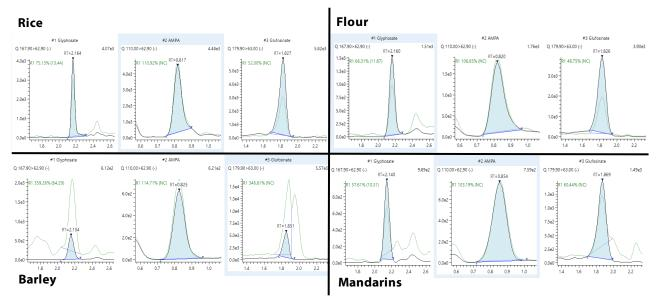


Fig. 4 Chromatograms in matrix: rice, flour, barley 100 μg/kg, and mandarins 50 μg/kg.

Extraction yield

To evaluate the extraction yield, the compound areas obtained on samples spiked before extraction and after extraction are compared. Then, an average of the three extractions are calculated. Regardless of the compounds and matrices, the extraction yields are between 80% and 107%.

Repeatability

The area repeatability (RSD) were evaluated in matrix at the 100 μ g/mL in flour, rice, and barley and 50 μ g/mL in mandarins. Each sample was extracted three times. Whatever the matrix, the RSD of Glyphosate, Glufosinate, and AMPA are between 0 % and 11 %.

Table 2 Repeatability in matrice (%)

| Compounds | Flour RSD (%) | Rice RSD (%) | Barley RSD (%) | Mandarins RSD (%) |
|-------------|------------------|-----------------|-------------------|----------------------|
| Glufosinate | 0 | 5 | 2 | 3 |
| AMPA | 8 | 6 | 11 | 3 |
| Glyphosate | 2 | 5 | 7 | 6 |

Summary and conclusion

The Shimadzu LCMS-8060 allows the quantification of Glyphosate, Glufosinate, and AMPA in food.

This new strategy of in-vial pairing agent addition provides a method that allows us to achieve good retention, separation, and sensibility with reverse phase conditions, and without the ion-pairing disadvantages.

A rapid method is set up with a 7-min run and easy sample preparation. This sensitivity allows the quantification below 50 μ g/kg for fruits and 100 μ g/kg regardless of the matrix. This method shows good repeatability, yield extraction, and robustness.

 $Nexera, LCMS \ and \ Shim-pack \ Scepter \ are \ trademarks \ of \ Shimadzu \ Corporation \ in \ Japan \ and/or \ other \ countries.$

Third-party trademarks and trade names may be used in this publication to refer to either the entities or their products/services, whether or not they are used with trademark symbol "TM" or "®".



Shimadzu Corporation www.shimadzu.com/an/

For Research Use Only. Not for use in diagnostic procedure.

This publication may contain references to products that are not available in your country. Please contact us to check the availability of these products in your country.

The content of this publication shall not be reproduced, altered or sold for any commercial purpose without the written approval of Shimadzu. Shimadzu disclaims any proprietary interest in trademarks and trade names used in this publication other than its own. See http://www.shimadzu.com/about/trademarks/index.html for details.

The information contained herein is provided to you "as is" without warranty of any kind including without limitation warranties as to its accuracy or completeness. Shimadzu does not assume any responsibility or liability for any damage, whether direct or indirect, relating to the use of this publication. This publication is based upon the information available to Shimadzu on or before the date of publication, and subject to change without notice.

First Edition: Jul 2020