

# Application News

**Gas Chromatography** 

# Testing the Dilution Rate of Gasoline in Engine Oil in Accordance with ASTM D7593

## No. **G313**

If gasoline or diesel mixes into engine oil, it decreases the oil viscosity and prevents the oil from achieving its proper performance as a lubricating oil. Measuring the fuel dilution rate serves as a key indicator during oil replacement, because it can determine the degradation status of engine oil.

The test methods used to measure the fuel dilution rate are specified in standards such as U.S. ASTM standards D3524, D3525, and D7593. ASTM D7593 governs gasoline, diesel, and biodiesel. This article describes an example of using an ASTM D7593-compliant backflush system to quickly analyze the dilution rate of gasoline in engine oil.

A. Miyamoto, R. Kubota, T. Wada

### Preparing Standard Samples

Standard samples were prepared using a 75 mm<sup>2</sup>/s (cSt)\*1 base oil as the diluting solvent.

Four standard samples were prepared with dilution rates ranging from 0 % to 5 % gasoline, including a blank base oil sample.

As a general guideline for the backflush start time, the elution time for  $n-C_{12}^{*2}$  was specified for gasoline, the  $n-C_{20}$  elution time\*<sup>3</sup> for diesel, and the  $n-C_{21}$  elution time\*<sup>4</sup> for biodiesel. To confirm elution times, a 0.1 % n-C12 sample was analyzed, which was prepared by dilution with 75 cSt base oil. Based on the elution times determined from that analysis, the backflush time was set to 0.74 minutes. Analytical conditions are indicated in Table 1.

- \*1: CONOSTAN brand
- \*2: FUJIFILM Wako Pure Chemical Corporation, Wako special grade
- \*3: Tokyo Chemical Industry Co. , Ltd, 99.5 % or higher
- \*4: Tokyo Chemical Industry Co . , Ltd, 99.0 % or higher
- \*5: Syringes for OCI (P/N 227-35002-01) were used. CS<sub>2</sub> was used as a rinsing solvent and samples were not used for rinsing.

Plunger aspiration speed was slow.

Pumping was performed zero times.

The insert wool was positioned 18 mm from the top.

### Chromatogram of Standard Sample

# Gasoline portion Backflushing start point: 0.74 min (point of n-C<sub>12</sub> elution is finished) Backflushing for 1.26 min Backflushing for 1.26 min Backflushing for 1.26 min Backflushing for 1.26 min

### System Configuration

The backflush system includes a specialized element connected to the column outlet and an APC electronic flow controller that controls the column outlet pressure. To backflush the column after target components are detected, the APC pressure is increased and the injection port pressure is simultaneously decreased to reverse the carrier gas flow and discharge unwanted high boiling point components out via the split vent at the injection port (Fig. 1).

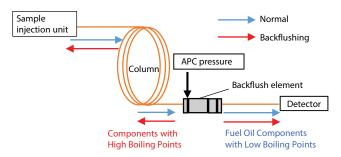


Fig. 1 Overview of Backflush System

### **Table 1 Analytical Conditions for Gasoline**

Model: Nexis<sup>™</sup> GC-2030 AF/AOC-20i

Column: SH-Rxi<sup>TM</sup>-1ms (15 m × 0.25 mm l.D., df = 0.25  $\mu$ m)

Flow Restrictor ( 500 mm × 0.15 mm I.D.)

Column Temp.: 225 °C (2 min)
Injection Temp.: 350 °C
Carrier Gas: N<sub>2</sub>, 2.3 mL/min
Total Flow: 105.3 mL/min
Purge Flow: 3 mL/min

Injection Method: Split -1.0 (Split Flow 100 mL/min)
Carrier Gas Controller: Constant pressure mode
Injection Pressure: 285.7 kPa (0.74 min) – 20.0 kPa
APC Pressure: 210.0 kPa (0.74 min) – 250.0 kPa

Detector: FID Detector Temp.:  $350 \,^{\circ}\text{C}$  Injection Volume:  $0.1 \, \mu L^{*5}$ 

### Chromatogram of Engine Oil Containing Gasoline

Fig. 3 shows a chromatogram measured from engine oil that contains gasoline. Backflushing high boiling point oil components enabled a significantly shorter analysis time of two minutes. No engine oil peaks were detected in results from analyzing a carbon disulfide (CS<sub>2</sub>) blank sample after backflushing. It confirms that backflushing was able to efficiently remove unwanted high boiling point components.

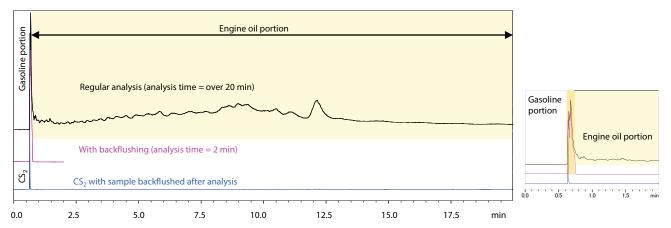


Fig. 3 Chromatogram of Engine Oil Containing Gasoline

Fig. 4 Enlarged Chromatogram (0 to 2 min)

### ■ Linearity of Calibration Curve

The calibration curve in Fig. 5 was prepared based on results from using the analytical conditions in Table 1 to analyze standard samples.

The calibration curve was prepared for the 0 % to 5 % gasoline range. The results indicated good linearity, with a contribution rate  $R^2$  0.999 or higher.

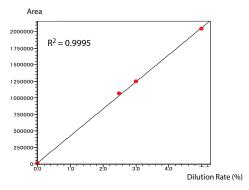


Fig. 5 Calibration Curve Linearity

### ■ Repeatability of Dilution Rates

The repeatability of gasoline dilution rates in engine oil calculated from the calibration curve in Fig. 5 are shown in Table 2. Excellent repeatability %RSD (n = 10) results were obtained. The results also confirm that all within-laboratory accuracy values satisfy tolerances required by standards.

Refer to Application News No. G314 regarding long-term system stability.

Reference Document ASTM D7593-14

Nexis is a trademark of Shimadzu Corporation in Japan and/or other countries.

Rxi is either a trademark or a registered trademark of Restek Corporation in the United States and/or other countries.

Table 2 Repeatability %RSD (n = 10) of Gasoline Dilution Rates (%)

	Sample1	Sample2	Sample3	Sample4	Sample5
1	2.58	2.97	4.95	1.14	4.08
2	2.52	3.01	4.97	1.16	4.10
3	2.50	3.01	5.11	1.16	4.11
4	2.54	2.97	4.98	1.15	4.13
5	2.51	2.98	5.01	1.13	4.18
6	2.52	2.94	4.99	1.17	4.04
7	2.55	2.97	4.97	1.14	4.08
8	2.53	2.95	4.94	1.12	4.16
9	2.49	3.01	4.98	1.14	4.11
10	2.57	2.92	4.92	1.12	4.07
Average	2.53	2.97	4.98	1.14	4.11
%RSD	1.15	1.04	1.04	1.49	1.03

### Summary

Using the backflushing method enabled high-throughput analysis with cycle times of 3 minutes or less. With the Nexis GC-2030, two analysis lines with backflushing can be installed, so that each GC unit can process twice as many samples. Furthermore, accuracy levels required by applicable standards were achieved using the indicated analytical conditions and a nitrogen carrier gas, without involving dilution with solvents or other pretreatment steps. The labor savings and lower cost carrier gas help reduce laboratory costs as well.

Application News bulletins related to fuel dilution rates are indicated in the list of references below.

List of References

Standard	Item Analyzed	Application News No.	
D3524	Diesel	G310	
JPI-5S-23	Diesel	G311	
D3525	Gasoline	G312	
JPI-5S-24	Gasoline	G312	
D7593	Gasoline	G313	
D/593	Diesel and biodiesel	G314	

First Edition : Oct. 2019



Shimadzu Corporation

www.shimadzu.com/an/

For Research Use Only. Not for use in diagnostic procedure.

This publication may contain references to products that are not available in your country. Please contact us to check the availability of these products in your country.

The content of this publication shall not be reproduced, altered or sold for any commercial purpose without the written approval of Shimadzu. Shimadzu disclaims any proprietary interest in trademarks and trade names used in this publication other than its own. See <a href="https://www.shimadzu.com/about/trademarks/index.html">https://www.shimadzu.com/about/trademarks/index.html</a> for details.

The information contained herein is provided to you "as is" without warranty of any kind including without limitation warranties as to its accuracy or completeness. Shimadzu does not assume any responsibility or liability for any damage, whether direct or indirect, relating to the use of this publication. This publication is based upon the information available to Shimadzu on or before the date of publication, and subject to change without notice.